Performance study of single cylinder engine dual fuel (diesel + LPG)

Diesel engine is efficient and economical, but it is large in size and non-friendly environmental. Liquefied petroleum gas (LPG) is available at a lower price than other fuels and environmental-friendly. One of the important research topics that have been updated is the use of LPG in diesel engines. The LPG has a high heat value, and its gaseous state makes mixing with air simple and has perfect redound of combustion to increase the power output; LPG also helps to fully consume the fuel and thus reduces emission and helps to harvest the total energy found in the fuel. It is designed in a new electronic control unit (ECU) and is used of the LPG injection timing and duration while opening the air intake valve into the combustion chamber and a magnetic sensor is installed on top of a single cylinder diesel engine with air-cooled. The test engine is run in four fuel modes and during the start, D-100, the fuel is used as LPG-25, LPG-50 and LPG-100. The test was under loads of 0%, 25%, 50%, 75% and 100% at different speeds of 1000, 1500 and 2000 rpm. At the engine speeds of 1000, 1500, 2000 rpm compared to D-100 fuel, the thermal efficiency proved better at time of using LPG-50. The fuel is increased about by (0.99%, 0.92%, 1.29%)b and the brake specific fuel consumption (bsfc) is decreased at 9.81%, 9.4% and 9.68% respectively. A decrease in emissions, NO,, HC, CO and CO, are observed in all operating modes with LPG and the best emission reduction situation is LPG-50.

Keywords: Diesel fuel, dual fuel, diesel engine, LPG fuel.

1.0 Introduction

Diesel engines are large in size, high in efficiency, more economical and able to generate high power compared to other engines. Because of this they are commonly used in many other fields such as in agriculture, industry, transportation and electricity generation, etc. The environmental concerns increasing and depleting the oil resources led researchers making fuel consumption better, improve engine performance, and reduce fuel costs, especially in the country of Iraq, which is blessed with oil wealth and which has LPG and is available at a lower price than other fuels. One of the important research topics that have been updated is the use of liquefied petroleum gas (LPG) in diesel engines. The LPG has a high heat value, and its gaseous state makes mixing with air simple. It has perfect redound of combustion to increase the power output, as well as, good anti-knock due to high octane [1]. Gas fuel will not dilute lubrication oil in the engine. Lubrication oil replacement time may be longer [2]. Yet LPG's ignition time delay is longer because of the low cetane count, also the LPG helps to fully consume the fuel and thus reduces emission and helps to harvest the total energy found in the fuel [3]. The increased prices of diesel fuel compared to other oil derivatives used to operate internal combustion engines will be higher; because of the consequence of diesel fuel from the high price and the emissions it causes [4], as well as its impact on the life of the engine [5]. Rising energy prices will adversely affect economic growth and impede efforts to reduce poverty in developing countries such as Iraq. All these reasons led to research in alternative fuel that replace diesel fuel among these the fuel went out of the selection of LPG. LPG can be used on diesel engines without much engine system modification. Dual-fuel engines, fuelled with a variety of gaseous fuel options, generate less exhaust of emissions than conventional diesel engines without any significant increase in operating and capital costs. The LPG in diesel fuel can achieve good atomization of the spray and contributes to the process of mixing the fuel-air. Awareness about fossil fuel is increasing day by day due to high fuel cost, lack of fuel in the earth. This leads to the creation of alternative sources of fuel in IC engines. The extraction of many natural gas liquids (NGL) in a number of gas fields in Iraq has increased the country's capacity to produce LPG. The dualfuel process is considered to be one of the influential methods of diesel and petrol conservation. The extraction of many natural gas liquids (NGL) in a number of gas fields in Iraq has increased the country's capacity to produce liquefied petroleum gas. In the spark ignition engines investigated by Chiriac et al[6] and Ehsan et al. [7], LPG was successfully used, but the dual fuel operation in the diesel engine is relatively less investigated. Jian, et al.[8] developed

Messrs. Mohanad M. Al-kaabi, Hyder, H. Balla and Prof. Dr. Mudhaffar S. Al-Zuhairy, Al-Furat Al-Awsat Technical University Al-Furat Al-Awsat Technical UniversityAl-Furat Al-Awsat Technical University, Technical College Najaf Najaf Technical Institute.

a new type of dual supply system that could transform traditional diesel engines to dual-engines (LPG/diesel engine and CNG/diesel engine) economically. They can use either single diesel fuel or dual fuel, including diesel and LPG as well as diesel and CNG. These diesel-LPG engines are added to the diesel busses in the public transport system of Guangzhou City, one of the largest cities in China. Compared to the diesel baseline engine, it is found that soot emissions are significantly reduced and fuel consumption is improved with the diesel-LPG engine. The LPG commodity strategy is also tackled to meet the demands for soot emissions, fuel efficiency, transient performance and output power simultaneously. Experimental investigations by Rao et al. [9] have been carried out on a water-cooled single-cylinder compression ignition engine running at dual-fuel mode with diesel as pilot fuel and LPG as the main fuel. The engine work was under various conditions of best efficiency and optimal combination of the proportions induced to inject fuel energy was calculated in each case. Salman et al. [10] investigated the reduction in the emission of exhaust gas from a dual-fuel diesel engine. Modified in a single-cylinder, direct-injection diesel engine is to run with dual-fuel (70% diesel and 30% LPG by weight). The engine speed was maintained constant at 1650 rpm during the experiments and the load was changed. In several studies carried out by Qi et al. and Vijayabalan et al. [11][12], about 40 to 65 per cent diesel replacement by LPG was observed depending on the engine specification. The studies have shown that Diesel-LPG dual operations can achieve the rated capacity of traditional diesel engines, above to a point of diesel replacement [11][12]. Saleh [1] has shown that both environmental and economic benefits of dual fuel service with LPG. Karim [13] stressed the understanding essentials of the mechanisms of dual-fuel combustion engines in terms of increased engine performance and reduced the pollution of air. One of the best ways to use LPG injection is the electronic control unit system, where many researchers have worked on this topic and have proven the success of this system in operating the engine with dual fuel[5][14].

From the previous studies reviewed, it was found that the operation of the diesel engine in dual fuel mode is successful and improves the engine performance and emissions. In this study the operating mode LPG-25, LPG-50 and LPG-100 was used with diesel modes D-100, D-75, D-50 and D-0 by the electronic control unit that controls the amount of LPG fuel, and these modes were not used in previous studies; used diesel is primary fuel and LPG secondary. LPG is controlled by an electronic system designed to match the work of the diesel-LPG after making an adjustment to the engine and installing a magnetic sensor on the head of the engine. The engine was initially run on the base diesel mode and then it was run on proportions of LPG-25, LPG-50 and LPG-100 and under loads (0%, 25%, 50%, 75% and 100%) at speeds ranging from (1000, 1500, 2000 rpm).

2.0 Experimental methodology

Didacta's T85D is the internal combustion engine test bed which was originally built for use in research laboratories to ensure full teaching performance in the field of internal combustion engines. The device shown in the Fig.1 manufactured by Lombardini LGA 226 Company is used in the present work. A control panel equipped with a laboratory device (T85D) Italian made controls these systems. The device is the content for various operating parameters such as engine speed, operation and turn off, load control and exhaust temperature measurement. Fig.2 shows the design and construction of an experimental apparatus engine modification to conduct the study. The test consists of a unit of CI engine, LPG system. The engine tests are in two different operating modes. The engine is tested unmodified, only D-100 diesel fuel is used in the first process. In the second mode, the engine is tested by LPG but at rates (25%, 50% and 100%). Cylinder head of the engine is modified by a magnetic sensor mount that signal the electronic control unit of the LPG system that controls the amount and time of the intake manifold and mixes it with the air entering the combustion chamber of the engine at pressure 1 bar. The engine used in this experiment is single-cylinder direct injection 4-stroke, air-cooled diesel engine was used for our experiment. Brief specification is as show in Table 1.


TABLE 1: SPECIFICATION OF THE TEST ENGINE

Brand		Lombardini, Italy
Туре		15LD315
Injector type		Direct injection
Engine type injection 4-stroke		Single cylinder direct
Cooling type		Air-cooled
Cylinders	Ν	1
Displacement	cm ³	315
Bore	mm	78
Stroke	mm	60
Compression ratio		20.3:1
Max. power		5.0 Kw/6.8 HP
Dryweigh	Kg	33
Max.Torque	NM	15@2400
Rated speed	RPM	3600
Dimension (L×W×H)	mm	295×374×445
Methodofstarting		Handcranking

These diesel and LPG fuels were used as the test fuels in this experiment. The LPG content was consisted of the gases of three mixtures of ethane (0.05 C2H6), propane (0.5 C3H8) and butane (0.45 C4H10). Test fuel properties are shown in Table 2.

2.1 DIESEL AND LPG INJECTION SYSTEM

The amount of diesel fuel entering the combustion chamber is controlled by special nozzles that have been



Laboratory device T85D. (2) LPG cylinder (3) Regulator (4) Pressure regulator and gage. (5) Flow meter for LPG. (6) Vaporizer (7) Electronic control unit for LPG. (8) Control Board (9) Control of Torque (10) Indicate temperature. (11) Gas Analysis.

Fig.1 Laboratory devices T85D and part of the experimental setup

	Properties	Diesel	LPG
	Normal state	Liquid	Gaseous
1	Formula	C9.12H16.85	C3.34H8.68
2	Density (kg/m ³) @ 15°C	870	550
3	Boiling point, °C	160-320	-34
4	Flash point, °C	>52	-140
5	Auto ignition temperature, °C	242-257	525
6	Calorific value, KJ/kg	43500	49000

worked on according to the percentages (100%, 75%, 50%) and 0% diesel as shown in Fig.3. The nozzles are used in each experiment according to the operation used in this study.

The LPG injector used is shown in Fig.3 and its specifications are given below:

- Dimension: 30×55×50
- Working pressure: 1 ± 0.1 Bar (LPG), 1.5
- Working temperature: -20°C and + 120°C
- Voltage: 12V

2.2 Control unit for LPG

This electronic system controls the time and amount of LPG entering into the engine via the injector and takes the signal through a magnetic sensor installed on the motor head as shown in the Fig.4 and connected to a 12-volt DC source.

3.0 Results and discussions

At the beginning of the experiment, the diesel engine was started in pure diesel fuel (D-100). The engine readings are recorded in the basic mode (pure diesel mode) and LPG was used in different proportions of LPG-25, LPG-50 and LPG-100 under different loads (0%, 25%, 50%, 75% and 100%) and at engine speeds (1000, 1500 and 2000) rpm and the amount of liquefied petroleum gas is controlled by electronic control unit (ECU).

The fuel consumption information obtained during the test conditions, at the normal diesel mode D-100, LPG-25, LPG-50 and LPG-100. The mass fraction of LPG (x) is calculated by formula (1) is a quotient of the mass flow rate of LPG divided by the total mass flow rate of the fuel (diesel and LPG):

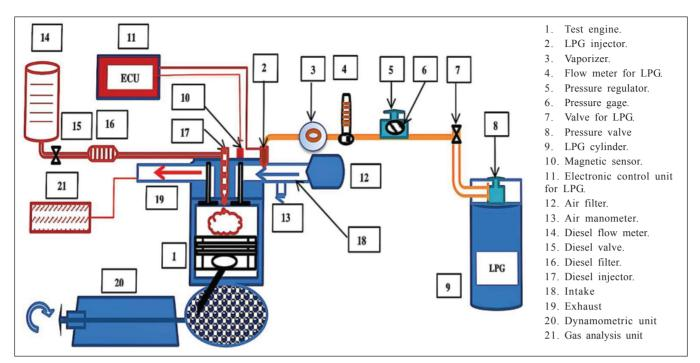


Fig.2 Block diagram of the experimental set up



Fig.3 Types of diesel injectors used

$$\boldsymbol{x} = \frac{m_{LPG}}{m_{LPG} + m_{Diesel}} \times 100\% \qquad \dots (1)$$

This formula was used to find out the consumption of LPG fuel. The term m_{Diesel} represents diesel fuel consumption as determined by a flow meter appropriate for use of pure diesel fuel, while m_{LPG} is the gaseous fuel consumption measured by the fuel flow meter.

The brake specific fuel consumption (bsfc) is a unit at kg/ (kWh) by using equation (2).

$$bsfc = \frac{m \circ f_{Diesel} + m \circ f_{LPG}}{bp} \qquad \dots (2)$$

The thermal efficiency was calculated by the equation (3) taking into account the lower heating and mass flow rate of both fuel (diesel and LPG)



Fig.4 LPG injector

$$\eta_{bth} = \frac{bp}{(m \circ f * LHV)_{Diesel} + (m \circ f * LHV)_{LPG}} \times 100\% \dots (3)$$

Through this experiment, the performance characteristics of the engine were studied in two modes, the basic diesel mode and the dual fuel mode, and the following was observed:

3.1 Brake thermal efficiency $(\eta_{\it bth})$

The effect of experimental fuels on the thermal efficiency depends on the engine speed and engine load as shown in Figs.5 A, B and C. The following is noted. The thermal efficiency of the engine in dual fuel has improved compared to diesel fuel. The figure (A, B, (C) shows that the rate of thermal efficiency is better for it at dual fuel LPG-50 at the engine speed of (1000,1500 and 2000) rpm, as it has improved by (0.99%, 0.92% and 1.29%) respectively compared to pure diesel mode situation at the same

engine speed. Thermal efficiency results are at concordance with other studies [1] [15] [16] [17].

3.1 BRAKE SPECIFIC FUEL CONSUMPTION (BSFC)

The brake specific fuel consumption of experiment fuel is given as a function of engine loads in the Fig.6 (A, B and C.

The lowest bsfc was achieved with LPG-50 fuel at 100% engine load. When bsfc was compared to D-100, LPG-25 and LPG-50, it was shown that bsfc showed reduced behaviour by (9.81%, 9.4% and 9.68%) respectively (1000, 1500 and 2000) rpm compared to pure diesel mode D-100. Bsfc dropped

Only Diesel

Diesel 75 % , LPG 25%

1000 rpm

А

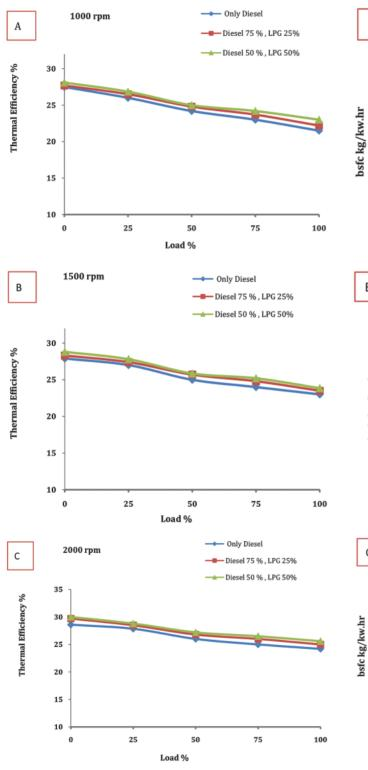
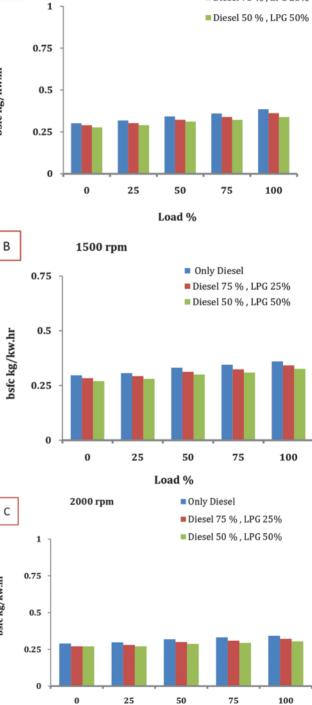


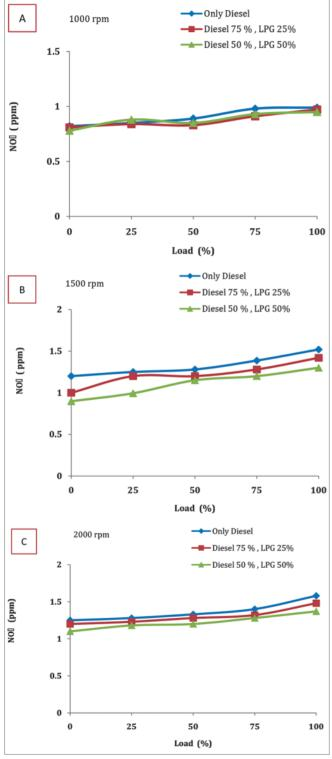
Fig.5 Variation of brake thermal efficiency depending on engine loads

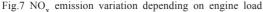


Load % Fig.6 Variation of bsfc depending on engine loads because the LPG heat value was higher than pure diesel. The findings of other research were close [1][4][18][19].

3.2 NITROGEN OXIDE EMISSIONS (NO_x)

The emission of NO_x from LPG of dual fuel engine is lower than that compared to the pure diesel. Fig.7 shows the





variation of NO_x . High NO_x emissions were observed under higher loads due to the temperature that decreased during expansion and exhaust strokes. The largest amount of nitrogen oxides appear in the exhaust at the highest elevation of loads and with an increase in engine speeds. Where the results showed the highest increase in pure diesel D-100.

The Fig.7 (A and B and C) shows the differences in nitrogen oxides in different loads (0%, 25%, 50%, 75% and 100%), where it increases when the load increases in NO_x at LPG-25 and LPG-50, as explained below in detail:

1. Fig.7A shows the difference in NO_x at 1000 rpm where the nitrogen oxides were decreased by 3.8% and 3.19% at mode LPG-25 and LPG-50 respectively compared to the D-100.

2. Fig.7B shows the difference in NO_x at 1500 rpm where the nitrogen oxides were decreased by 7.57%, 18.18% at mode LPG-25 and LPG-50 respectively compared to the D-100.

3. Fig.7C shows the difference in NO_x at 2000 rpm where the nitrogen oxides were decreased by 4.82%, 10.38% at mode LPG-25 and LPG-50 respectively compared to the D-100.

These findings are consistent with other studies [20] [21] [22]

3.3 Hydrocarbon emissions (HC)

The emission of unburned hydrocarbon (HC) comes from the combustion of part of the fuel injected into the engine. The HC emissions rely on many mechanisms such as oil layer adsorption and desorption of fuel, flame quenching, fuel leakage into crevices, and fuel deposition in engine deposits. HC emission values depend on speed engine and loads between (1000 - 2000) rpm and (0% - 100%) respectively are given in Fig.8. HC emissions using different LPG ratios have decreased through improved combustion reactions with diesel pilot fuel and more effective combustion reactions with the help of LPG, as explained below in detail:

- 1. Fig.8A shows the variance in HC at 1000 rpm from the figure shown below, that HC decrease by 6.75% and 12.93%, respectively at mode LPG-25 and LPG-50 compared to the D-100.
- Fig.8B shows the variance in HC at 1500 rpm from the figure shown below, that HC decrease by 8.3% and 13%, respectively at mode LPG-25 and LPG-50 compared to the D-100.
- 3. Fig.8C shows the variance in HC at 2000 rpm from the figure shown below, that HC decreased by 11.94% and 18%, respectively at mode LPG-25 and LPG-50 compared to the D-100.

Similar results were obtained by other studies [2] [23] [24] [25].

3.5 CARBON MONOXIDE EMISSIONS (CO)

The emission of CO from LPG of dual fuel engine is less as compared to the pure diesel and as shown in the Fig.9 where we note the following:

- 1. Fig.9A shows the difference in CO at 1000 rpm from the figure shown below was the CO at mode LPG-25 and LPG-50 decrease by 21.875% and 42.96%, respectively compared to the D-100.
- 2. Fig.9B shows the difference in CO at 1500 rpm from the

figure shown below was the CO at mode LPG-25 and LPG-50 decrease by 16% and 23.21%, respectively compared to the D-100.

3. Fig.9C shows the difference in CO at 2000 rpm from the figure shown below was the CO at mode LPG-25 and

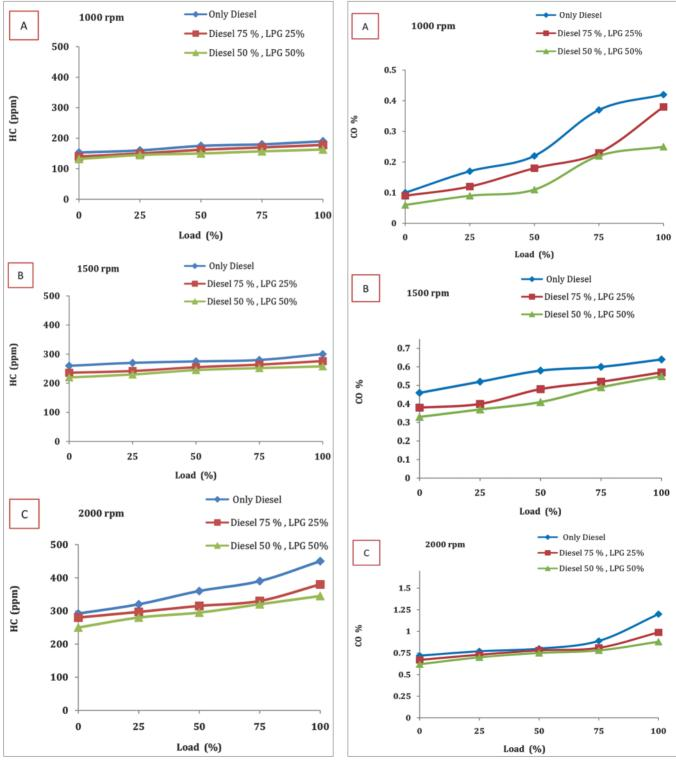


Fig.8 HC emission variation depending on engine load

Fig.9 CO emission variation depending on engine load

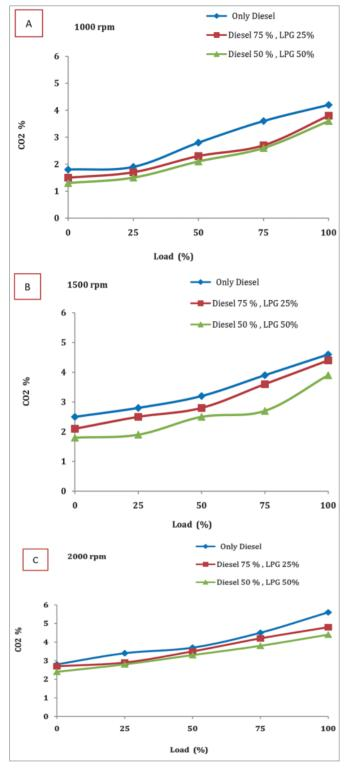


Fig.10 CO2 emission variation depending on engine load

LPG-50 decrease by 9.8% and 14.84%, respectively compared to the D-100.

3.6 CARBON DIOXIDE EMISSIONS (CO₂)

The emission of CO_2 from LPG of dual fuel engine is lower than that compared to the pure diesel. Fig.10 shows the

variations of CO_2 emissions. At the loads on the engine and engine speed were increased the percentage of CO_2 at diesel fuel and it reduces the increase in the percentage of LPG, as follows:

- Fig.10A shows the variance in CO₂ at 1000 rpm, from the calculations and from the figure shown below, decrease by 16% and 22.37% at mode LPG-25 and LPG-50 respectively compared to the D-100.
- 2. Fig.10B shows the variance in CO_2 at 1500 rpm, from the calculations and from the figure shown below, decrease by 9.41% and 24.7% at mode LPG-25 and LPG-50 respectively compared to the D-100.
- Fig.10C shows the variance in CO₂ at 2000 rpm, from the calculations and from the figure shown below, decrease by 9.5% and 16.5% at mode LPG-25 and LPG-50 respectively compared to the D-10.

In general, CO_2 emissions were caused by the full combustion of a large amount of fuel at the cylinder and on the other hand, the CO emissions occurred in the remaining fuel from all combustion was burned insufficiently. The noncombustible part of the fuel produced HC emissions. The reasons why CO and HC emissions are produced are very similar. The direct injection of LPG fuel in the cylinder by an injector under is pressure enabled the LPG to achieve a better atomization level compared to the pure diesel fuel. The improving the combustion reaction with the use the LPG fuel, thus produced a reduction in CO emissions. Better combustion and higher LPG calorific value enhance the flaming propagation and oxidation reactions which slightly reduce HC and CO emissions. In addition, the lower LPG C/H ratio deceases HC and CO emissions, and CO₂ emissions. Those findings indicate with other studies [1] [23] [4] [26].

4.0 Conclusions

The result of injecting LPG directly into the cylinder on output was experimentally investigated in this report. The LPG has a high heat value and its gaseous state make the combination with air simple. LPG has perfect combustion redundancies to increase the power efficiency, and good antiknock due to high octane. The experiment was carried out application of different compositions of fuel and engine loads at (1000, 1500 and 2000) rpm engine speed. D-100, LPG-25, LPG-50 and LPG-100 was used in the experiments. The test engine was at (0%, 25%, 50%, 75% and 100%) loads through of the loading unit. Depending on these parameters, thermal efficiency and fuel consumption and emissions were measured. The results are given below:

- 1. The thermal efficiency best was reached using LPG-50 fuel. It was increased about by 0.99% and 0.92% compared to than D-100 fuel at the engine speeds 1000,1500 and 2000 rpm, prespectively.
- 2. The bsfc was depends on heating value which increased with the ratio of LPG fuel. The bsfc best was decreased

using LPG-50 fuel by 9.81% and 9.4% at 1000, 1500 and 2000 rpm, respectively when comparing to D-100 fuel.

- 3. No results were obtained in LPG-100 or D-0 mode because the engine did not continuously operate in this mode and it suffers from low thermal brake efficiency due to lack of ignition continues.
- 4. When the engine runs on the dual fuel show results better emissions than diesel. The best operating mode to reduce emissions is LPG-50.as it contributed to reducing emission ratios by proportions as shown below for each gas:

A - NO_x reduced (3.19% at 1000 rpm, 18.18% at 1500 rpm and 10.38 % at 2000 rpm)

B - HC reduced (12.93% at 1000 rpm, 13% at 1500 rpm and 18% at 2000 rpm)

C - CO reduced (42.96% at 1000 rpm, 23.21% at 1500 rpm and 14.84% at 2000 rpm)

D - CO $_2$ reduced (22.37% at 1000 rpm, 24.7% at 1500 rpm and 16.5% at 2000 rpm)

	Nomenclature	
CNG	Compressed natural gas	
LPG	Liquefied petroleum gas	
D-100	Diesel fuel	
D-0	Diesel 0%	
LPG-25	LPG 25% + Diesel 745%	
LPG-50	LPG 50% + Diesel 50%	
LPG-100	LPG 100%	
ECU	Electronic control unit	
GDI	Gasoline direct injection	
HC	Hydrocarbon	
NO _x	Nitrogen oxide	
CO ₂	Carbon dioxide emissions	
CO	Carbon monoxide emissions	
O ₂	Oxygen	
bsfc	Brake specific fuel consumption	
bp	Brake power	

5.0 References

- Saleh H. E., (2008): "Effect of variation in LPG composition on emissions and performance in a dual fuel diesel engine," vol. 87, pp. 3031–3039.
- [2] D.H. Qi, Y.Z.H. Bian, Z.H.Y. Ma, Zhang, C.H.H. and Liu, S. H. Q. (2007): "Combustion and exhaust emission characteristics of a compression ignition engine using liquefied petroleum gas – Diesel blended fuel," vol. 48, pp. 500–509.

- [3] C. S. Tomar, C.S. and Randa, R. (2015): "Performance evaluation of a diesel engine running in dual fuel mode with karanja bio diesel (kome) & liquified petroleum gas," vol. 6, no. 11, pp. 213–228.
- [4] Tiwari, D.R. and Sinha, G.P. (2014): "Performance and Emission Study of LPG Diesel Dual Fuel Engine," *Int. J. Eng. Adv. Technol.*, vol. 3, no. 3, pp. 198–203.
- [5] Aydin, M., Irgin, A. and Çelik, M.B. (2018): "The impact of diesel/LPG dual fuel on performance and emissions in a single cylinder diesel generator," *Appl. Sci.*, vol. 8, no. 5, pp. 1–14.
- [6] Chiriac, R., Apostolescu, N. and Niculescu, D. (2018): "An Experimental Study of Knock in a Spark Ignition Engine Fueled with LPG," no. 724.
- [7] Bhuiyan, M.S.A. and Naznin, N. (2003): "Multi-Fuel Performance of a Petrol Engine for Small Scale Power Generation," no. 724.
- [8] Jian, D., Xiaohong, G., Gesheng, L. and Xintang, Z. (2018): "Study on Diesel-LPG Dual Fuel Engines," no. 724.
- [9] "Srinivasa Combustion Studies on LPG-Diesel Dual-Fuel Engine", Proceedings of the 19" National Conference on Internal Combustion Engines and Combustion, Annamalai University, Chidarnbaram, pp.125-130, December 2005."
- [10] Salman, S. Çinar, C., Ha, C., Mo, S.I, Tolga, G.L.U. and Murat, T. (2004): "*Teknoloj i*," vol.7, no.3, pp.455-460.
- [11] Qi, D.H., Bian, Y.Z., Ma, Z.Y., Zhang, C.H. and Liu, S.Q. (2007): "Combustion and exhaust emission characteristics of a compression ignition engine using liquefied petroleum gas-Diesel blended fuel," *Energy Convers. Manag.*, vol. 48, no. 2, pp. 500–509.
- [12] Vijayabalan, P. and Nagarajan, G. (2009): "Performance, Emission and Combustion of LPG Diesel Dual Fuel," vol. 3, no. 2, pp. 105–110.
- [13] Karim, G.A. (1980): "A review of combustion processes in the dual fuel engine – the gas diesel engine," vol.6, pp. 277–285.
- [14] Lee, K. and Ryu, J. (2005): "An experimental study of the flame propagation and combustion characteristics of LPG fuel," *Fuel*, vol. 84, no. 9, pp. 1116–1127.
- [15] Abd Alla, G.H., Soliman, H.A., Badr, O.A. and Abd Rabbo, M.F. (1999): "Effect of pilot fuel quantity on the performance of a dual fuel engine," *SAE Tech. Pap.*, vol. 41, pp. 559–572.
- [16] Anye Ngang, E. and Ngayihi Abbe, C.V. (2018): "Experimental and numerical analysis of the performance of a diesel engine retrofitted to use LPG as secondary fuel," *Appl. Therm. Eng.*, vol. 136, pp. 462–474.

(Continued on page 346)